
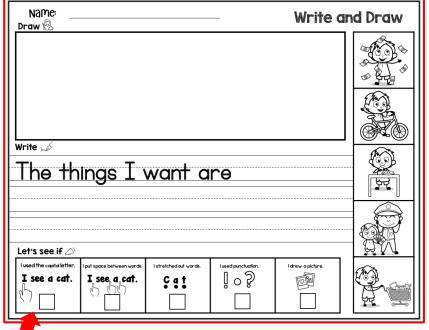
WRITE AND DRAW NON-FICTION PROMPTS



About this resource...



This resource includes **34** monthly writing pages. There are three versions of each page included (solid story starters traceable story starters, and without story starters), for a total of 115 pages.

Each page includes:

- Large writing lines specifically for young writers
- An area for students to illustrate their writing

Write and Draw

- A writing convention checklist
- A themed word bank with illustrations

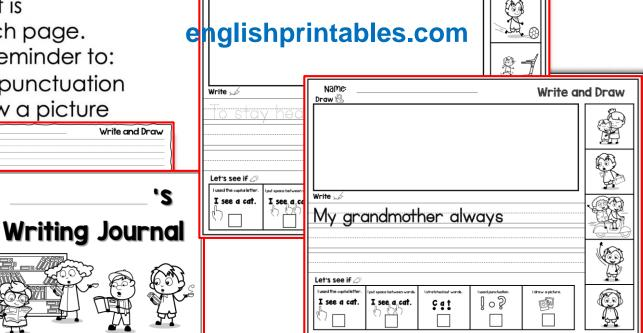
A writing conventions checklist is included at the bottom of each page. This will give students a visual reminder to:

- Use finger spaces Draw a picture
- Stretch out words

A blank page is included for students who would like to write more.

If you'd like to turn these into a writing journal, an optional front cover is included

Use a capital letter • Use punctuation



Draw 🗐					
Write no					
Let's see if 🗳			eng	lishprintables.cor	m
I see a cat.	I put space between words. I see a cat.	I stretched out words.	I used punctuation.	I drew a picture.	

Name:				Write c	ind Draw
Write mb					
Let's see if 🗳			engl	lishprintables.co	n
I used the capital letter. I see a cat.	I put space between words. I see a cat.	I stretched out words.	I used punctuation.	I drew a picture.	

Name:				Write c	ind Draw
Write mb					
Let's see if 🗳			eng	Jlishprintables.co	
I see a cat.	I put space between words. I see a cat.	I stretched out words.	I used punctuation.	I drew a picture.	