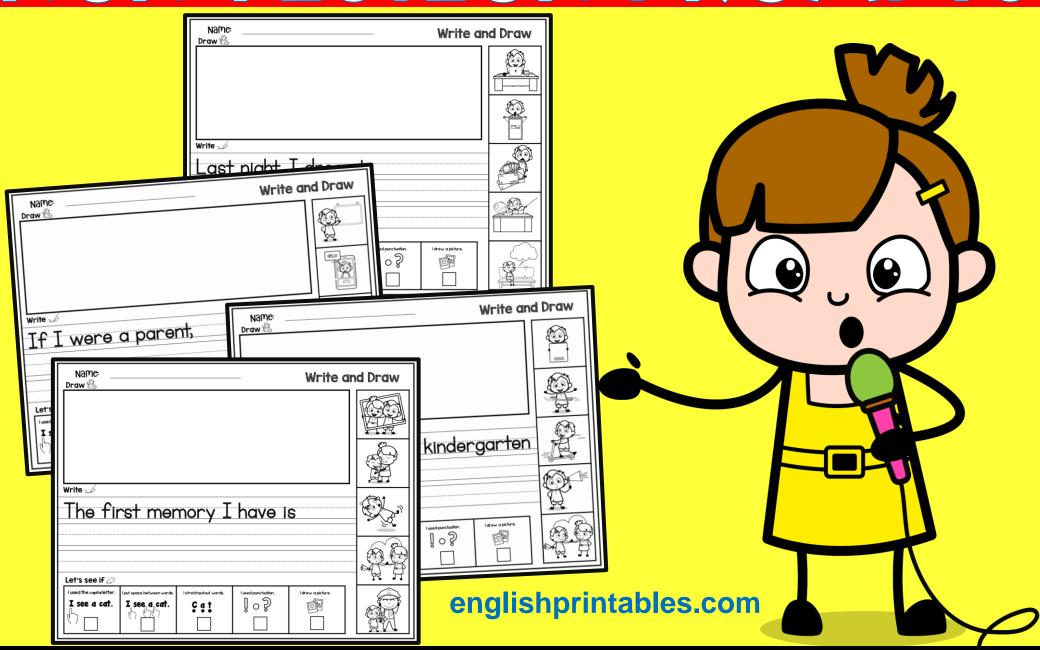

WRITE AND DRAW NON-FICTION PROMPTS



About this resource...



A writing conventions checklist is included at the bottom of each page.
This will give students a visual reminder to:

- Use a capital letter
 Use punctuation
- Use finger spaces
 Draw a picture
- Stretch out words

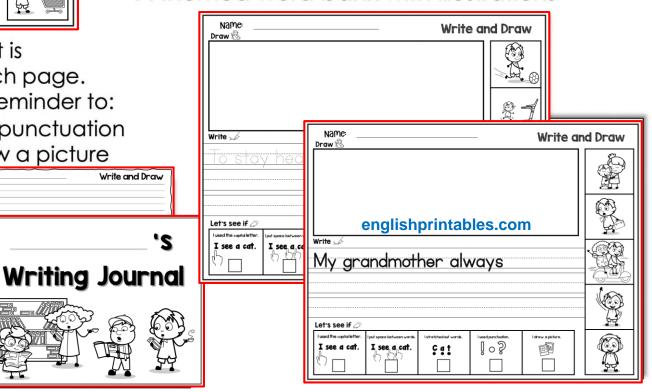
A blank page is included for students who would like to write more.

If you'd like to turn these into a writing journal, an optional front cover is included

This resource includes **34** monthly writing pages. There are three versions of each page included (solid story starters traceable story starters, and without story starters), for **a total of 115 pages**.

Each page includes:

- Large writing lines specifically for young writers
- An area for students to illustrate their writing
- A writing convention checklist
- A themed word bank with illustrations



Name:	Write and Draw				
Write wow When I get a gift					
Let's see if A englishprintables.com					
I see a cat. I see a cat. I see a cat. I see a cat.	englishprintables.com I used punctuation. I drew a picture.				

Name:			Write and Draw		
Write no	<u>gift</u>				
Let's see if 🎸			englishprintables.com		
I see a cat. I see a cat. I see a cat.	I stretched out words.	I used punctuation.	I drew a picture.		

Name:				Write and Draw		
						43
Write mb						
Let's see if				englishprintables.co		
I see a cat.	I put space between words. I see a cat.	I stretched out words.	I used punctuation.	I drew a picture.	<i>\{</i>	